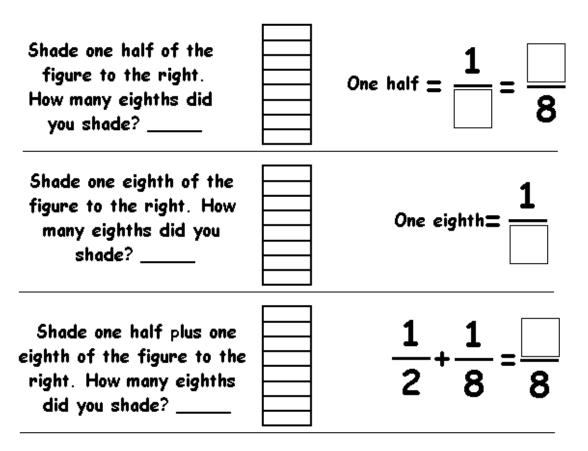
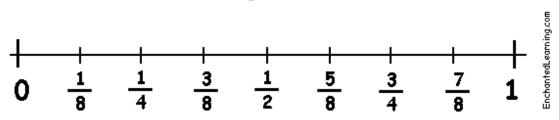
## Drawing and Adding Fractions #4 Name\_\_\_\_\_



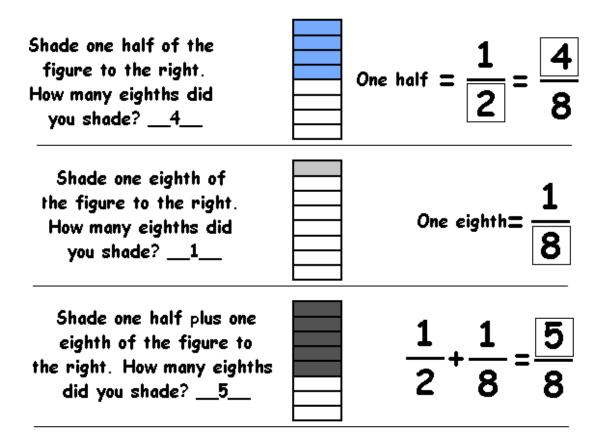
Draw a point on the number line below representing the number one half. Label that point "A."

Draw a point on the number line below representing the number one eighth. Label that point "B."

Draw a point on the number line below representing the sum of one half plus one eighth. Label that point "C."



## **Drawing and Adding Fractions #4 Worksheet Answers**



Draw a point on the number line below representing the number one half. Label that point "A."

Draw a point on the number line below representing the number one eighth. Label that point "B."

Draw a point on the number line below representing the sum of one half plus one eighth. Label that point "C."

